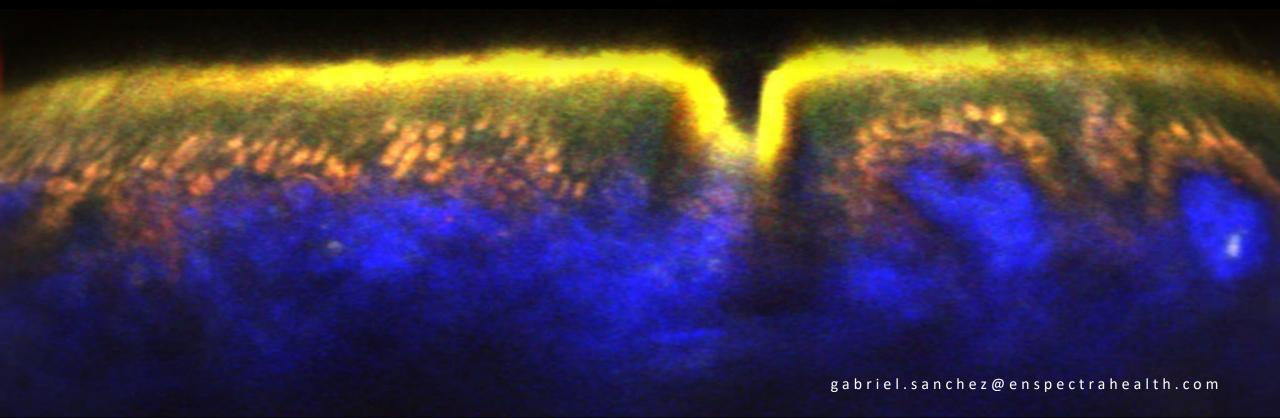


Personalized AI Powered Skin Health



# YOU CAN'T IMPROVE IF YOU DON'T MEASURE



#### **INTRODUCING VIO**

**The Virtual Biopsy** 



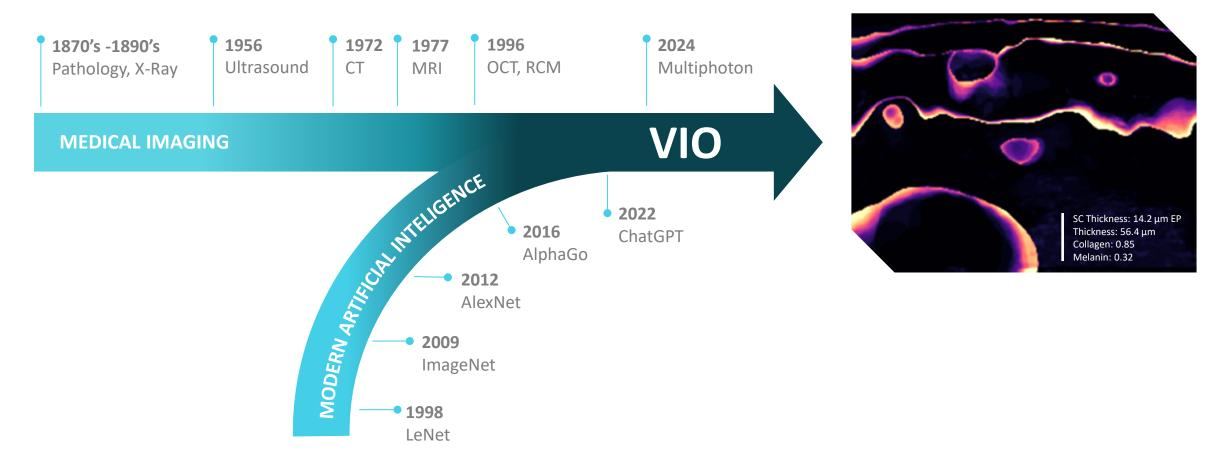
- Cross-modal microscopy
- RCM+MPM in cross section
- Free-hand operation
- Portability and simplicity (< 10lbs)</li>





#### FIRST IN THE DIGITAL ERA

#### **The First FDA Cleared Imaging Modality in Over 25 Years**





#### SKIN MICROSCOPY LANDSCAPE

**FDA Cleared Products** 

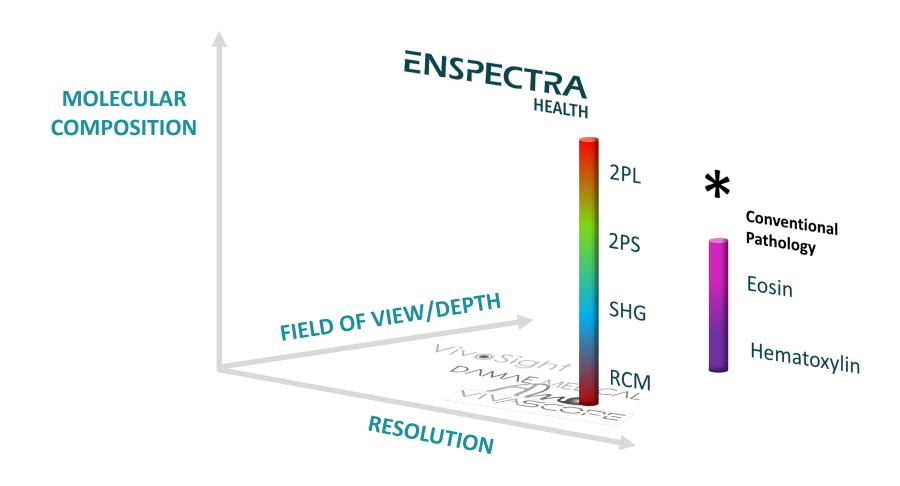


**RESOLUTION** 



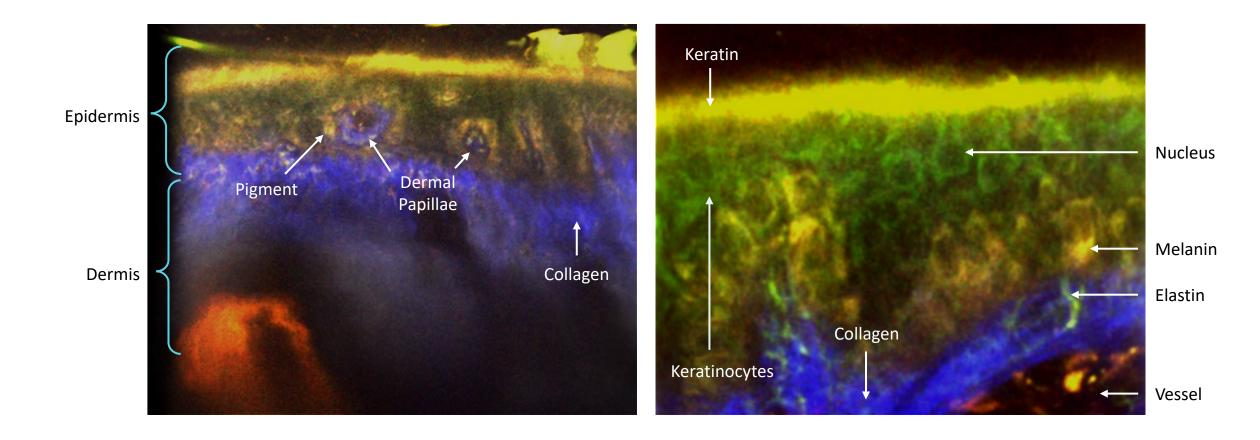
## SKIN MICROSCOPY LANDSCAPE

#### **FDA Cleared Products**



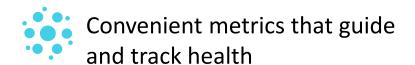


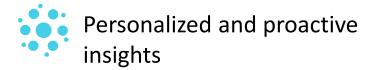
## **MULTI-DIMENSIONAL DATA**



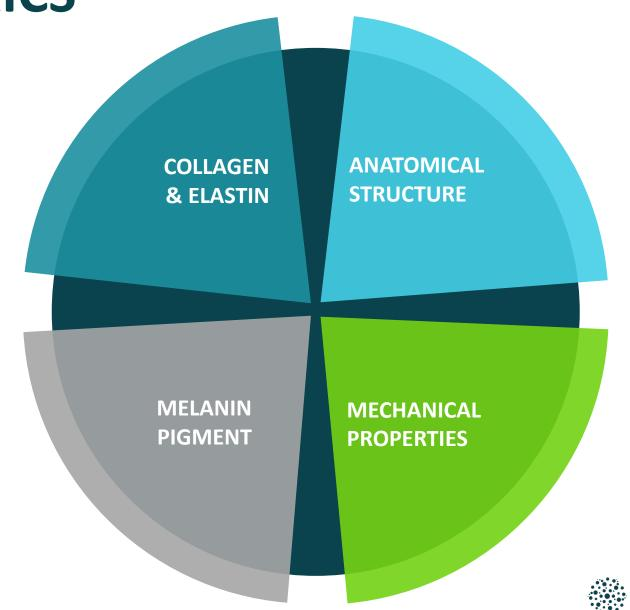


#### AI POWERED BIOMETRICS





Clinical-grade efficacy and scientific credibility



## BEAUTIFUL TO CLINICAL VALUE

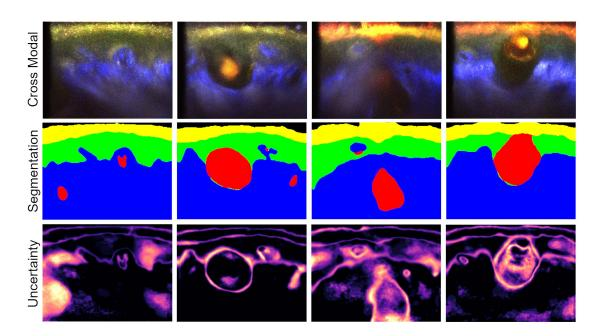
COLLAGEN/ELASTIN	Photodamage/Age	Epidermolysis Bullosa
MELANIN	Age Spots	Melasma, Vitiligo
STRUCTURE	Epidermal Thickness	AD, NMSC
MECHANICAL	Elasticity	AD, NMSC
	BEAUTIFUL	CLINICAL



#### **ELA-AI**

#### **Enspectra Longevity Analytics**

- Al engine for personalized biometric analysis
- Melanin, Collagen, and Elastin composition
- Epidermal thickness, DEJ undulation, Hairs, and Blood Vessels

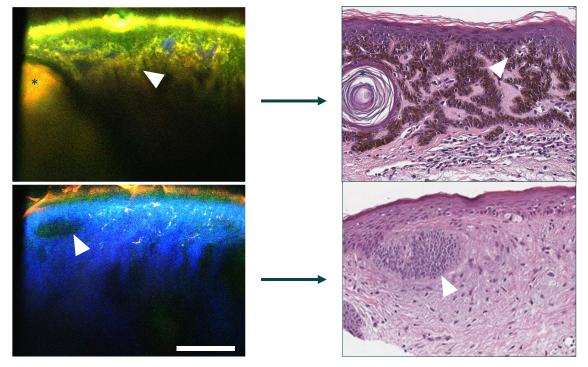




## **VISTO-AI**

#### **Virtual Histology**

- Generative AI for domain transfer
- Streamline clinical interpretation
- University collaboration
- Cross-modal won't have to hallucinate





## ENSPECTRA YES TO VIO. HEALTH NO TO INCISIONS.

